


Important dates this half term:

- Wednesday 25th September: we will be going on a welly walk around Bere Regis looking for signs of Autumn. We will also be practicing putting on and taking off waterproof clothing, and wellies, independently.
- Thursday 17th October: Tyneham will have a cooking morning, making hedgehog bread and vegetable soup. Aprons or old shirts to cover school uniform will be needed for the day.

Foods that you may harvest in Autumn:



Taste Education

- Learn about our 5 different senses: touch, sight, hearing, taste and smell.
- Use our senses to explore a range of fruits and vegetables and have a chance to try some new and exciting foods.


Phonics—Read Write Inc.

- Learning Set 1 sounds. Learn how to say them, and how to write them.
- (for writing) using set 1 sounds
- I, a, no, put, he, of, the, my

Mathematics (M)

- Recognising, counting, ordering and matching numbers up to 10 (main focus).
- Counting rhymes practicing adding on one more each time. 'Ten green bottles', 'One little elephant'.
- Comparing measurements. Measuring leaves and identifying longest and shortest by putting them in order.
- Create and complete repeated patterns.
- Time— learn about the seasons and days of the week.

Changes to our environment that we may notice:



Autumn vocabulary

windy breeze leaves acorns harvest conkers yellow orange green falling

red

scarecrow

crunchy

TastEd

normous

hibernation wildlife

chanaes seasons seeds

cold food

fruits and vegetables sycamore

> Maths vocabulary number names (zero,

one, two, three ...) number

too many/ too few/ enough/ not enough

guess how many ...? esti-

count (up, to, from,

back)

more/less

order compare

next

bigger/smaller, larger/ smaller, biggest/

Expressive Arts and Design (EAD)

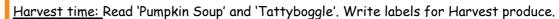
Print with fruits and vegetables.

how many ...?

- Make repeated patterns and prints with leaves
- Make a leaf sun-catcher using Autumnal leaves.
- Self Portraits look at the work of Giuseppe Arcimboldo and make self portraits using vege-
- Designing and making scarecrows using wooden spoons and fabric.

Literacy (L)

Autumn Leaves: Read and explore non-fiction books about Autumn. Read 'Leaf Man,' add labels to leaf pictures and create new places for Leaf Man to visit. Begin to use descriptive words to talk about leaves.



The Enormous Turnip: Read 'Oliver's Vegetables'. Retell and act out 'The Enormous Turnip'. Write shopping lists and simple recipes.

<u>Handwriting:</u> Learn to recognise and write names correctly. Practise correct letter formation of set 1 sounds.

<u>Drawing club:</u> Practicing writing sounds and mark making by reading stories and using our imaginations to come up with our own fun ideas!

Communication and Language (C&L)

- Small World: Autumn woodland animals, set up a field and characters for children to retell The Enormous Turnip.
- Role Play: Scarves, woolly hats and jumpers for children to dress up for
- Rhymes: 'One potato, two potato' and 'Five Little Leaves'.









Personal, Social and **Emotional Development** (PSED)

- Taking turns, sharing toys and learning routines.
- SCARF scheme: 'All About Me!'
- School virtue this half term: Unity

People, Culture and Communities

Understanding the World (UW)

The Natural World

-Harvest Festival - explore the tradition of harvest festival and how it is celebrated.

- What do we know about Autumn? Go on a welly walk looking for signs of

- Seasons of the year - What is the weather like in Autumn? Make rain

- Gardening— explore the forest school area and plant seasonal vegeta-

gauges and wind socks to measure the rainfall and observe the wind.

Autumn. Collect leaves, conkers, feathers etc. for collaging.

Technology

bles and bulbs.

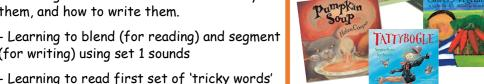
- Learn to use the iPads to take photographs of work, including their vegetable self portraits.
- Use iPad games to practise letter formation—e.g. Hairy letters.

Helping your child at home

- Share library books regularly with your child. Read to them at bedtime.
- Listen to your child read their Read Write Inc. reading books.
- Help your child to learn the phonic sounds of each letter (in their My Sounds Book) and practice oral blending by playing I-spy games or Fred games.
- Sing counting songs and rhymes (e.g. 10 green bottles, once I caught a fish alive). Count everyday objects, anything and everything!
- Play maths games with your child (activity packs).
- Explore online learning platforms: Spelling Shed, Phonics Shed and Numbots.







Physical Development (PD)

- Putting on waterproofs, wellies, aprons and role play clothes independently.
- P.E with Mr Tucker: focus on basic movements. Using and moving bodies in different ways. Begin to develop an understanding of how exercise effects our bodies.
- Developing fine motor skills using play dough, threading conkers and funky finger activities.

